

Features

- Low burden
- Hand reset contacts & flag
- 6 contacts specify M or B
- Draw out case
- Two elements in one case
- Equivalent function to MVAA23
- 6RM206 specification

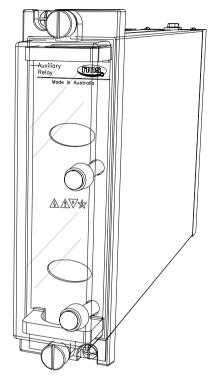
Application

The operating element for the 6R MATRIX Auxiliary Relay functional elements are designated 6RM & are based on our 6R Series relays.

The type 6RA Series elements are low burden auxiliary relays which can be used where a scheme demands several contacts for event recording, alarm initiation, contact logic arrangements, etc.

Contacts are constructed from silver / copper alloy, shaped & positioned to ensure very reliable, low resistance operation. Over travel of the contacts during each operation causes a wiping action ensuring a clean "make".

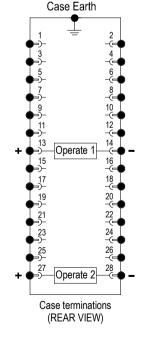
6RA23 Hand Reset Auxiliary Flag Relay - Two Element



2M28 draw out case

Relay 1	6RA23-6 Terminal Numbers					
Contacts	1-3	2-4	5-7	6-8	9-11	10- 12
6M	М	М	М	М	М	М
5M+1B	М	М	М	М	М	В
4M+2B	М	М	М	М	В	В
3M+3B	М	М	М	В	В	В
2M+4B	М	М	В	В	В	В
1M+5B	М	В	В	В	В	В
6B	В	В	В	В	В	В

Relay 2	6RA23-6 Terminal Numbers					
Contacts	15-17	16-18	19-21	20-22	23-25	24-26
6M	М	М	М	М	М	М
5M+1B	М	М	М	М	М	В
4M+2B	М	М	М	М	В	В
3M+3B	М	М	М	В	В	В
2M+4B	М	М	В	В	В	В
1M+5B	М	В	В	В	В	В
6B	В	В	В	В	В	В





BURDEN (Maximum)

Operating burden is <2W at nominal voltage.

OPERATED BURDE
Hand reset contacts:

(Burden after pick up at nominal) **EN** 1W

THERMAL RATING

All operate & reset circuits are designed to withstand continuous application of 120% of nominal voltage

OPERATING TIME

All contact configurations:

75ms maximum

CONTACT OPERATION Latching contacts with front panel hand reset button.

FLAG OPERATION

Each relay element is supplied with a flag (target) indicator. The indicator consists of a high visibility solid dayglow orange mechanical flag.

Operation: Reset:

Drops on coil energisation. Hand reset with contacts.

OPERATING VOLTAGE RANGE

Guaranteed operation between 75% & 120% of nominal rated operating voltage.

NOMINAL OPERATING VOLTAGES

24, 32, 48, 110, 125, 220, 240 & 250V DC available.

CONTACTS

6 contacts User to specify combination of make & break contacts

Ordering Codes

Generate the required ordering code as follows: e.g. 6RA23-6-D-4M2B



1 NOMINAL OPERATE VOLTAGE

	24V DC	E	125V D
В	32V DC	G	220V DC
С	48V DC	Н	240V DC
D	110V DC	F	250V DC

2 CONTACT ARRANGEMENT (Not to exceed maximum)

Specify the number of "MAKES" followed by M; ie 4M Specify the number of "BREAKS" followed by B; i.e. 2B

6R RELAY CONTACT RATINGS

Make & Carry Continuously 3,000 VA AC resistive with maximums of 660V & 12A 3,000 W DC resistive with maximums of 660V & 12A

Make & Carry for 3 Seconds

7,500 VA AC resistive with maximums of 660V & 30A 7,500 W DC resistive with maximums of 660V & 30A

AC Break Capacity

3,000 VA AC resistive with maximums of 660V & 12A

DC Break Capacity (Amps)

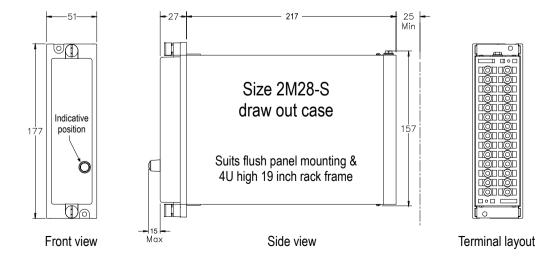
Voltage	24V	48V	125V	250V	
Resistive rating		12	2	0.5	0.25
L/R=40ms	Maximum break	12	1	0.25	0.15

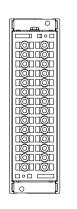
INSULATION WITHSTAND in accordance with IEC 255-5:

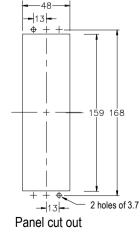
- 2KV RMS & 1.2/50 5KV impulse between:
 - all terminals & frame
- each contact group ٠
- all contacts & coil ٠

CASE SIZE

2M28-S draw out case









RMS Mors Smitt 19 Southern Court Keysborough, VIC 3173, Australia Tel: +61 (0)3 8544 1200 sales.rms@wabtec.com

Wabtec Netherlands B.V. Darwinstraat 10 6718 XR Ede, Netherlands Tel: +31 (0)88 600 4500 wnl_salessupport@wabtec.com





Visit www.morssmitt.com/rms for the latest product information. Due to RMS continuous product improvement policy this information is subject to change without notice