



TB AO relay - Electronic timer, delay-on pull-in **Datasheet**



Description

The electronic timer TB AO is a delay-on pull-in timing module. It offers a short range duration (0.25 seconds to 40 seconds) and controls an external load from a common source. The time delay with programmable lag is specified by external connections.

The plug-in design offers secure locking feature for maximum ease of maintenance (no wires need to be disconnected or other hardware removed for relay inspection or replacement). The resistance to impact and vibration is conform to standards in force for Railway Transported Equipment.

Positive mechanical keying of relay to socket is built into relay and socket during manufacture and terminal identifications are clearly marked on identification plate that is permanently attached to the relay.

The TB AO relay is pluggable in the following sockets: EA 102 B, EA 102 BF, EA 103 BF, EA 104 B, EA 104 BF, EA 105 BF, EA 112 BF.

Application

The TB AO electronic timing module is designed for applications with a programmable timing function used for example in HVAC and lighting.

Features

- Delay-on pull-in timing module
- Short time delay range
- Delay range 0.25 s...40 s
- Time delay programmable by external connections
- Plug-in design with secure locking feature for maximum ease of maintenance
- -40 °C...+85 °C operating temperature

Benefits

- Proven reliable
- Long life cycle
- Accurate timing selection finger safe
- Easy to maintain and replace
- Low life cycle cost
- No maintenance

Railway compliancy

- CF 62-003 European railway standard
- NF F 16-101/102 Fire behaviour -Railway rolling stock




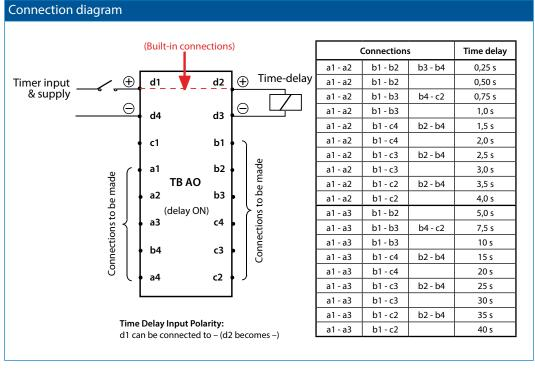






Functional and connection diagrams











Timing characteristics

Time function	Delay-on pull-in
Total time delay range	0.25 s40 s
Time delay adjustment	Fixed after connecting the terminals
Adjustment / repeatability accuract	± 10 % / ± 2 %

Input data

Keying	Unom (VDC)	Uoperating (VDC)
AH	24	17 / 33
PU	48	35 / 60
ВН	72	50 / 90
ЕН	125	90 / 156

Electrical characteristics

Operating voltage	24 VDC110 VDC
Load voltage drop	< 2 V
Operating current	< 20 mA
Maximum load current	0.8 A
Dielectric strength	2000 VAC, 1 min
Insulation resistance	$\geq 1000 \text{ M}\Omega$ at 500 VDC







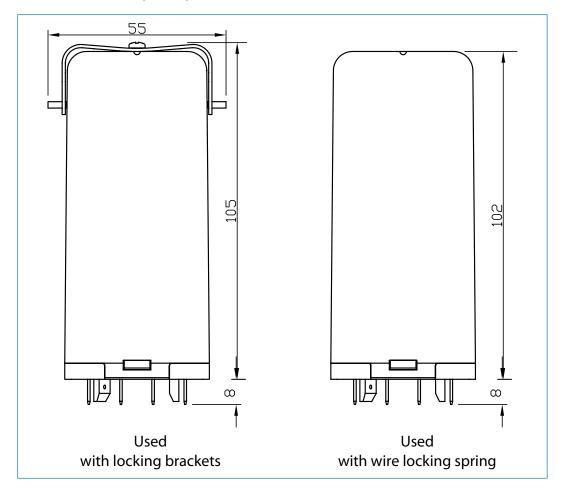
Mechanical & environmental characteristics

Vibration	NF F 62-002 The tests are conducted in the X, Y, Z planes at frequency between
	10 & 150 cycles (sinusoidal) at 2 g
Shock	NF F 62-002 Tests are applied in both directions in the X, Y & Z planes. Then
	successive shocks are administered consisting of the positive component of
	sinusoidal with a value of 30 g, 18 ms
	Other vibration and shock tests can be performed on request.
Mechanical life	MTBF of 117.000 h
Weight	150 g (5.3 ounces)
Temperature	-40 °C+80 °C
Humidity	93% RH, 40° C for 4 days
Salt mist	5% NaCl, 35° C for 4 days
Protection	IP40 (relay on socket)
Fire & smoke	Materials: Polycarbonate (cover) / polyester melamine (base)
	Note: These materials have been tested for fire propagation and smoke emission
	according standards NF F 16-101, NF F 16-102. And have been approved for use
	on the English/French train channel shuttle.





Dimensions (mm)









TB AO relay Notes







TB AO relay Mounting possibilities / sockets



Panel/flush mounting

EA 102 B	Locking bracket (905843), rear connection, double Faston 5 mm
EA 102 BF	Wire locking spring (926853), rear connection, single Faston 5 mm
EA 104 B	Locking bracket (905843), rear connection, single Faston 5 x 0.8 mm
EA 104 BF	Wire locking spring (926853), rear connection, single Faston 5 x 0.8 mm
EA 112 BF	Wire locking spring (926853), rear connection, crimp contact

Surface/wall mounting

EA 103 BF*	Wire locking spring (926853), front connection, M3 screw 6.5 mm ring terminals
	(2.5 mm ²)
EA 105 BF*	Wire locking spring (926853), front connection, single Faston 5 mm (3/16")

^{*} Mounting possibility on 35 mm rail EN 50022 by adding suffix D to the part number (see socket datasheet)

Keying of relay to socket can be specified by adding the keying letters in the part number. See all details in the related socket datasheet.







TB AO relay Instructions

Installation

Install socket and connect wiring correctly according identification to terminals. Plug relay into socket. Reverse installation into socket not possible due to mechanical blocking by snap-lock.

Don't reverse polarity of coil connection. Relays can be mounted (tightly) next to each other and in any attitude. **Warning!** Never use silicon near by relays

Operation

Before operating always apply voltage to coil to check correct operation.

Long term storage may corrode the silver on the relay pins. Just by plugging the relay into the socket, the female bifurcated receivers will automatically clean the corrosion on the pins and guarantee a good connection. Do not use the relay in places with flammable gas as the arc generated from switching could ignite gasses.

Maintenance

Correct operation of relay can easily be checked as transparent cover gives good visibility on the moving contacts. When the relay doesn't seem to operate correct, please check presence of coil voltage. Use a multimeter. If LED is used, coil presence should be indicated. If coil voltage is present, but the relay doesn't work, a short circuit of suppression diode is possible (The coil connection was reversed). If relay doesn't work after inspection, please replace relay unit by a similar model. Send defective relay back to manufacturer. Normal wear and tear excluded.







TB AO relay Ordering scheme

Configuration:

TB

AO

24

AH

1. Relay model

2. Delay mode

3. Nominal voltage

4. Keying

5. Cover type

6. Language report

This example represents a TB AO 24 AH F 1.

Description: TB AO relay, Unom: 24 VDC, keying AH, relay cover for wire locking spring, test report in English

1. Relay model

TB

2. Delay model

AO Time delay-on pull-in

3 & 4. Nominal voltage and keying

24 AH 24 VDC 48 PU 48 VDC **72 BH** 72 VDC 125 EH 125 VDC

5. Relay cover type

Relay cover with lock pins F Relay cover for wire locking spring

6. Language on test report

French 1 English 2 Spanish













Mors Smitt France SAS

Tour Rosny 2, Avenue du Général de Gaulle,

F - 93118 Rosny-sous-Bois Cedex, FRANCE

T +33 (0)1 4812 1440, F +33 (0)1 4855 9001

E sales@msrelais.com

Mors Smitt Asia Ltd.

807, Billion Trade Centre, 31 Hung To Road

Kwun Tong, Kowloon, HONG KONG SAR

T +852 2343 5555, F +852 2343 6555

E info@morssmitt.hk

Mors Smitt B.V.

Vrieslantlaan 6, 3526 AA Utrecht,

NETHERLANDS

T +31 (0)30 288 1311, F +31 (0)30 289 8816

E sales@nieaf-smitt.nl

Mors Smitt Technologies Inc.

420 Sackett Point Road

North Haven, CT 06473, USA

T +1 (203) 287 8858, F +1 (888) 287 8852

E mstechnologies@msrelais.com

Mors Smitt UK Ltd.

Doulton Road, Cradley Heath

West Midlands, B64 5QB, UK

T +44 (0)1384 567 755, F +44 (0)1384 567 710

E info@morssmitt.co.uk



