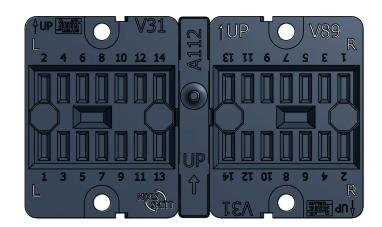




V89 socket - Faston terminal, panel mount, Datasheet 8 pole



Description

The V89 is a panel mount relay socket. The V89 socket has two faston connections per relay contact, so looping/daisy chaining can be done on the socket and no external connector or terminal is needed.

To prevent fault relay placement the socket can be equipped with mechanical keying to accept only designated identical keyed relays.

Clear UP arrow for correct mounting.

Application

The V89 relay socket is suitable for general industrial applications with a space saving design. Installation and replacement of relays is made easy and cost saving. No maintenance is required for the user.

Suitable for all D8 and KDN relay series.

Features

- Panel mount
- Sturdy faston terminals
- Space saving
- Suitable for all D8 and KDN relay series
- Up to two faston connections of 4.8 x 0.8 mm
- Positive mechanical keying
- Trifurcated female receiver for tight grip relay pin
- · Clear terminal ID

Benefits

- Proven reliable
- Long term availability
- Easy to maintain
- Low life cycle cost
- No maintenance


Industry compliancy

- EN 60947-5-1 Electromechanical control circuit devices and switching elements
- IEC 61810 Electromechanical elementary relays





Technical specifications



Technical characteristics

Contact rating 10 A Dielectric strength IEC 60255 / IEC 60571, 2500 V, 50 Hz, 1 min IEC 60529, IP20 (relay side) Protecting category Panel mount Mounting 80 °C Max. ambient temperature Weight 123 g Dimensions According drawing Wire size Not applicable Material Polyamide 66, 30% glass Socket contacts Faston tabs Faston connection per terminal Two faston of 6.3 x 0.8 mm Max. torque value mounting screws 1 Nm Accessories A104 Key receptacle

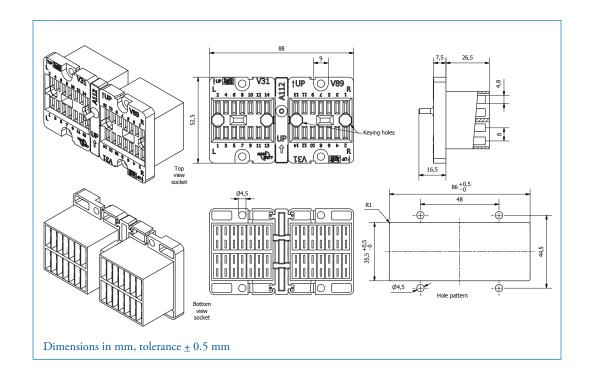
Connection diagram

Bottom view	22 — — 00	
	44 — — 33	
	6 6 — — S S	
	88 — — 00	
	0 0 — — 9 9	
	@ @ — — 0 0	
	(4) (4) (
	13 (3) — — — — (4) (4)	
	0 0 0 0 0	
	99 — — 100	
	⑦ ⑦ — — 8 8	
	§ § — — 6 6	
	3 3 — — — 4 4	
	① ① — — ② ②	






Technical specifications



Tri-furcated female receiver for tight grip relay pin



V89 socket Technical specifications

V31 Faston terminal relay socket for 4 contact relays (all D-relay series)



For details see datasheet V31.



Technical specifications

Mechanical keying relay and socket (optional)





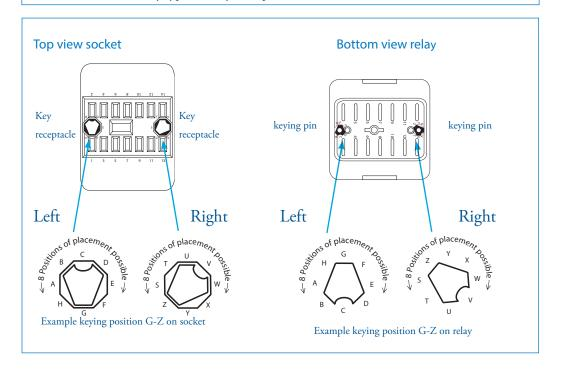
Function:

- To prevent wrong installation
- To prevent damage to equipment
- To prevent unsafe situations

Using keyed relays and sockets prevents a relay being inserted in a wrong socket. For example it prevents placing a 24 VDC relay in a 110 VDC circuit. Positive discrimination is possible per different funtion, coil voltage, timing, monitoring, safety and non-safety.

The D-relays socket keying option gives $8 \times 8 = 64$ possibilities. Upon ordering the customer simply indicates the need for the optional keying. Mors Smitt will assign a code to the relay and fix the pins into the relay. The sockets are supplied with loose key receptacles. Inserting the keys into the socket is very simple and self explaining.

Remark: socket and relay type are only examples.



Technical specifications

Installation & inspection

Installation

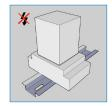
Before installation or working on the relay: disconnect the power supply first!

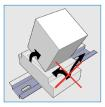
Install socket and connect wiring according to the terminal identification. Plug relay into the socket ensuring there is no gap between the bottom of relay and the socket. Reverse installation into the socket is not possible due to the mechanical blocking snap-lock feature.

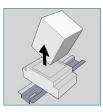
No external retaining clip needed as the 'snap-lock' will hold the relay into the socket under all circumstances and mounting directions (according shock & vibration requirements IEC 61373, Category I, Class B, Body mounted). If regulations require an external retaining clip, this is available as well. For more information see the datasheet of the retaining clips.

Warning!

- To remove relays from the socket, employ up and down lever movements. Sideway movement may cause damage to the coil wires.







When plugging the relay into the socket, the female trifurcated receivers will automatically cut through the corrosion on the pins and guarantee a reliable connection.

Inspection

If the socket does not work after inspection of the correct wiring and relay connection, replace the unit with a similar model.

When returning products for investigation, please provide all information on the RMA form. Send defective products back to the manufacturer for repair or replacement. Normal wear and tear or external causes are excluded from warranty.





V89 socket Ordering possibilities



Article nr	Code	Description
338001850	V89	Faston terminal relay socket for 8 contact relays
338000560	V31	Faston terminal relay socket
378690100	A104	Key receptacle







Mors Smitt France SAS

Tour Rosny 2, Avenue du Général de Gaulle, F - 93118 Rosny-sous-Bois Cedex, FRANCE T +33 (0)1 4812 1440, F +33 (0)1 4855 9001 E sales.msf@wabtec.com

Mors Smitt Asia Ltd.

29/F., Fun Towers, 35 Hung To Road Kwun Tong, Kowloon, HONG KONG SAR T +852 2343 5555, F +852 2343 6555 E sales.msa@wabtec.com

Mors Smitt B.V.

Vrieslantlaan 6, 3526 AA Utrecht, NETHERLANDS T +31 (0)30 288 1311 E sales.msbv@wabtec.com

Mors Smitt Technologies Inc.

1010 Johnson Drive, Buffalo Grove, IL 60089-6918, USA T +1 847 777 6497, F +1 847 520 2222 E salesmst@wabtec.com

Mors Smitt UK Ltd.

Graycar Business Park, Barton under Needwood, Burton on Trent, Staffordshire, DE13 8EN, UK T +44 (0)1283 722650 F +44 (0)1283 722651 E sales.msuk@wabtec.com

RMS Mors Smitt

6 Anzed Court, Mulgrave, VIC 3170, AUSTRALIA T +61 (0)3 8544 1200 F +61 (0)3 8544 1201 E sales.rms@wabtec.com





www.morssmitt.com